APPLIES TO MODELS

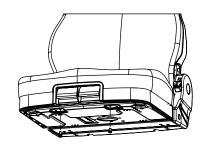
V878C CATM

NOTE: TEMPORARILY REMOVE SEAT CUSHION TO ACCESS



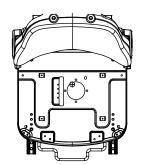
ULTRA SEAT CORPORATION

Remove the two small screw under the seat pan as shown above. These prevent the cushion from coming off.





Slide the seat pan forward and back to access the mounting holesto install the OEM CAT bracket.

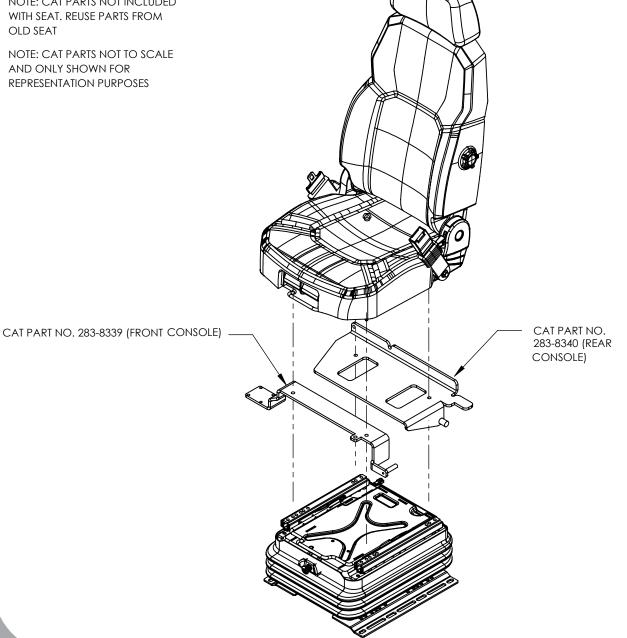


FRONT HOLES IN SLIDE RAILS.

NOTE: CAT PARTS NOT INCLUDED WITH SEAT. REUSE PARTS FROM

OLD SEAT

NOTE: CAT PARTS NOT TO SCALE AND ONLY SHOWN FOR REPRESENTATION PURPOSES





Guides also available at: https://www.ultraseat.com/downloads

Part# 580394C24